How To Investigate Hospital Quality

Lauren Weber, KHN
Lisa McGiffert, Patient Safety Action Network
Patricia Kelmar, U.S. PIRG (Public Interest Research Group)

Let's Take You From ThisTo This





Investigative Reporting Makes Health Care Better/Safer



1 in 5 eligible Colorado hospitals penalized for infections, other harm

Medicare reduces payments to 25% of U.S. hospitals with highest rates of preventable conditions like bedsores

Cultural Forces Behind Hiding Data



found guilty in woman's death after accidentally injecting her with wrong drug

Covid's Impact On Hospital Safety

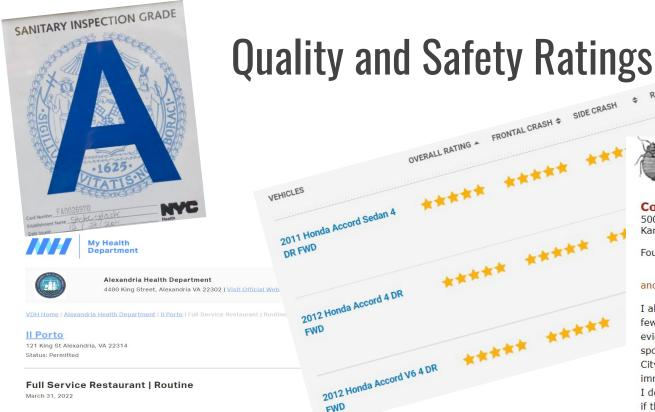








https://khn.org/news/tag/covid-risk-in-hospitals/



Observations & Corrective Actions

16: 4-601.11 Section 16 - 4-601.11(A) - Equipment / Food-Contact / Visibly Clean This is a priority foundation item Observation: The following equipment/utensils were observed soiled to sight and touch: deli silicer and soda guns observed soiled.

Corrective Actions: These items were immediately cleaned.

28: 7-202.12 Section 28 - 7-202.12(A)(1) and (4) - Conditions of Use/Presence & Use of Toxics Per Law This is a core item Observation: The concentration of the quat solution in the spray bottle was measured in excess of 400 ppm.

Corrective Actions: Correction: Maintain the concentration of the quat at 150-400 ppm.

The Bedbug Registry

Courtyard Kansas City South

500 E 105th St Kansas City, MO 64131-4308

Found 1 report:

anonymous on 01/18/2011

I always check the mattress within the first few minutes of entering a hotel room. I found evidence of bed bugs on my mattress (black spots, sticky stuff) at the Courtyard Kansas City South. I called the front desk immediately and was moved to another room. I don't know if it was a current infestation or if the problem had been treated already, but leaving the mattress like that is just nasty. I don't know why some hotels don't regularly inspect their mattresses for bed bugs.

Submit a Report for This Location

Basics

"If you walk into a hospital CEO's office today and ask how many people were injured from care last month, most CEOs could not answer that. That's a travesty. If you aren't tracking how much harm you're doing, it's hard to figure out how to manage it."

Dr. Ashish Jha, White House Coronavirus Response Coordinator, Dean of Brown University School of Public Health, former professor of global health at Harvard University.

Data Sources

Remember to consider where the data comes from



Hospital self-reporting



Claims data



Patient surveys

CMS Care Compare -https://www.medicare.gov/care-compare/



Doctors & clinicians



Hospitals



Nursing homes including rehab services



Home health services



Hospice care



Inpatient rehabilitation facilities



Long-term care hospitals



Dialysis facilities

Dell Seton Med Center at the University of TX

Care Compare - Medicare

Overall star rating:

Patient survey rating:





Catheter-associated urinary tract infections (CAUTI) in ICUs and select wards

♣ Lower numbers are better

0.606

No different than national benchmark

National benchmark: 1.000

Surgical site infections (SSI) from colon surgery

♣ Lower numbers are better

0.831

No different than national benchmark

National benchmark: 1.000

Surgical site infections (SSI) from abdominal hysterectomy

♣ Lower numbers are better

Not available 13

National benchmark: 1.000 Death rate for heart failure patients

11.3%

No different than the national rate

National result: 11.2% Number of included patients: 37

Death rate for pneumonia patients

16%

No different than the national rate

National result: 15.3% Number of included

patients: 80

Death rate for stroke patients

14%

No different than the national rate

National result: 13.5% Number of included

patients: 213

Care Compare - Patient Survey

- ★ Nursing care
- ★ Doctor care
- ★ Hospital environment & experiences
- ★ Discharge experience
- **★** Post-discharge instructions

	to the bathroom or in using a bedpan as soon as you wanted?
	1 Never 2 Sometimes 3 Usually 4 Always
12.	During this hospital stay, were you given any medicine that you had not taken before?
	¹ ☐ Yes ² ☐ No → If No, Go to Question 15
13.	Before giving you any new medicine, how often did hospital staff tell you what the medicine was for?
	1 Never 2 Sometimes 3 Usually 4 Always
14.	Before giving you any new medicine, how often did hospital staff describe possible side effects in a way you could understand?
	¹☐ Never 2☐ Sometimes 3☐ Usually 4☐ Always

11. How often did vou get help in getting

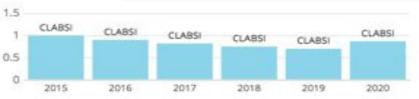
Hospital Acquired Infections - CDC National



$$SIR = \frac{observed}{expected} = \frac{170 + 58}{100000 \times \left(\frac{2}{1000}\right) + 58,000 \times \left(\frac{1.5}{1000}\right)} = \frac{228}{200 + 87} = \frac{228}{287} = 0.79$$







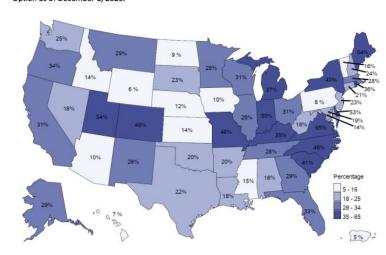
Antibiotic Resistance Is A Looming Disaster

EG: limited, untimely, incomprehensible data on use of antibiotics

2019-2020 - states with at least 1 month of reporting

Voluntary not mandated

Figure 1. Percentage of active NHSN acute care facilities reporting at least one month of data to the AU Option as of December 1, 2020.



Some States Report Patient Harm Data

Knee Arthroplasty Surgical Site Infections 2019

HOSPITAL NAME	Number of Procedures	Observed # of KPRO Infections (O)	Expected # of KPRO Infections (E) ^a
ATLANTICARE REGIONAL MEDICAL CENTER-CITY CAMPUS	0	0	N/A
ATLANTICARE REGIONAL MEDICAL CENTER-MAINLAND CAMPUS	1595	3	5.273
BAYSHORE MEDICAL CENTER	46	0	0.241
BERGEN NEW BRIDGE MEDICAL CENTER	0	0	N/A
CAPE REGIONAL MEDICAL CENTER	78	0	0.335
CAPITAL HEALTH MEDICAL CENTER - HOPEWELL	372	4	1.637
CAPITAL HEALTH SYSTEM-FULD	7	0	0.066
CAREPOINT HEALTH-BAYONNE MEDICAL CENTER	17	0	0.163
CAREPOINT HEALTH-CHRIST HOSPITAL	11	0	0.051
CAREPOINT HEALTH-HOBOKEN UNIVERSITY MEDICAL CENTER	54	0	0.387
CENTRASTATE MEDICAL CENTER	98	0	0.332
CHILTON MEMORIAL HOSPITAL	149	0	0.512
CLARA MAASS MEDICAL CENTER	125	0	0.367
COMMUNITY MEDICAL CENTER	403	1	1.427
COOPER UNIVERSITY HOSPITAL	264	0	1.23
FAST ORANGE GENERAL HOSPITAL	7	1	0.063

Region	All Reports	Incidents	Serious Events	
North Central	18,271	17,486	785	
Northeast	27,612	26,615	997	
Northwest	20,970	20,350	620	
South Central	52,074	50,439	1,635	
Southeast	95,704	93,263	2,441	
Southwest	63,917	62,027	1,890	
Total	278,548	270,180	8,368	

Facility Name	2018			2019				2020				
	No. of Procedures	No. of Infections	SIR	National Comparison	No. of Procedures	No. of Infections	SIR	National Comparison	No. of Procedures	No. of Infections	SIR	National Comparison
Grandview Hospital	101	2	N/A	Suppressed ¹	232	3	1.7	Not Significant	276	1	0.5	Not Significant
Littleton Adventist Hospital	276	2	0.7	Not Significant	369	3	1.0	Not Significant	305	1	0.4	Not Significant
Longmont United Hospital	137	2	1.5	Not Significant	184	2	1.2	Not Significant	98	1	1.0	Not Significant
Longs Peak Hospital	31	0	N/A	Suppressed ¹	21	0	N/A	Suppressed ¹	35	1	N/A	Suppressed
McKee Medical Center	141	0	0.0	Not Significant	96	0	0.0	Not Significant	73	2	1.9	Not Significant
Medical Center Of The Rockies	267	6	2.5	Worse	349	5	1.7	Not Significant	281	2	0.9	Not Significant
Memorial Health System	186	1	0.5	Not Significant	106	0	0.0	Not Significant	122	2	1.2	Not Significant
Memorial Hospital North	121	3	2.5	Not Significant	73	1	N/A	Suppressed ¹	75	1	N/A	Suppressed*
Mercy Regional Medical Center	119	0	0.0	Not Significant	145	3	2.2	Not Significant	96	0	N/A	Suppressed
Montrose Memorial Hospital	89	1	N/A	Suppressed [†]	57	0	N/A	Suppressed ¹	86	1	N/A	Suppressed
North Colorado Medical Center	140	0	0.0	Not Significant	154	3	1.3	Not Significant	128	2	1.0	Not Significant
North Suburban Medical Center	71	0	N/A	Suppressed ¹	81	2	N/A	Suppressed ¹	55	1	N/A	Suppressed
Ortho Colorado	671	0	0.0	Better	708	2	0.4	Not Significant	676	2	0.4	Not Significant
Parker Adventist Hospital	207	3	1.2	Not Significant	170	0	0.0	Not Significant	130	2	1.3	Not Significant

^{115 |} Healthcare-Associated Infections in Colorado Annual Report | July 2021

Break For Questions!



AHCJ Resources For 2567s: A Total Gift



Home -> Michigan -> BEAUMONT HOSPITAL - TAYLOR -> Report No. 28101

The information below comes from the statement of deficiencies compiled by health inspectors and provided to AHCJ by the Centers for Medicare and Medicaid Services. It does not include the steps the hospital plans to take to fix the problem, known as a plan of correction. For that information, you should contact the hospital, your state health department or CMS. Accessing the document may require you to file a Freedom of Information Request. Information on doing so is available here.

BEAUMONT HOSPITAL - TAYLOR	10000 TELEGRAPH ROAD TAYLOR, MI 48180	Oct. 22, 2020
IOLATION: INFECTION CONTROL		Tag No: A0747

Based on interview and record review, the facility failed to provide and maintain a sanitary environment resulting in the potential for the spread of infectious disease to 151 served by the facility.

What Original 2567 Document Looks Like

		ID HUMAN SERVICES MEDICAID SERVICES			FOR	ED: 10/01/202 RM APPROVE IO: 0938-039	
STATEMENT OF DEFICIENCIES AND PLAN OF CORRECTION		(X1) PROVIDER/SUPPLIER/CLIA IDENTIFICATION NUMBER:	(X2) MULTII A. BUILDIN	PLE CONSTRUCTION		(X3) DATE SURVEY COMPLETED	
		210064	B. WING _		07/17/2020		
	ROVIDER OR SUPPLIER	CENTER AND HOSPITAL		STREET ADDRESS, CITY, STATE, ZIP CODE 2434 WEST BELVEDERE AVENUE BALTIMORE, MD 21209			
(X4) ID PREFIX TAG	(EACH DEFICIENC	ATEMENT OF DEFICIENCIES Y MUST BE PRECEDED BY FULL SC IDENTIFYING INFORMATION)	ID PREFIX TAG	(EACH CORRECTIVE ACTION S	PROVIDER'S PLAN OF CORRECTION (EACH CORRECTIVE ACTION SHOULD BE CROSS-REFERENCED TO THE APPROPRIATE DEFICIENCY)		
A 000	staff from the Marylar Quality (OHQQ) on Medicare and Stakeholde documentation included and 15 medical recormultiple deficient inferepresented an Imme patient health and sa at risk for the likelihoo impairment, and/or su hospital was notified	547 was investigated by do Office of Health Care ehalf of the Centers for ild Services (CMS). An Federal survey was 9 - July 1, 2020. Based on erviews with staff, patients, rs; and review of ing policies, procedures, ds, surveyors identified ction control practices which didate Jeopardy (IJ) to fety and placed all patients do f harm, serious injury,	Α 0	00			

- Pay attention to the date completed
- If possible, upload to a scanning site so you can ctrl+F for relevant terms for your story
- You can find the zipdrive of all of these here: https://www.cms.gov/Medicare/Provider-Enrollment-a <a href="http

State Data Resources

State of Wisconsin

Department of Health Services Agency Budget Request 2021 – 2023 Biennium September 15, 2020





HOME **REVIEWS & REPORTS ~** **HOW SUNSET WORKS ~**

Some States (California) Have Incredible Data To Dissect





Non-Governmental Sources



LEAPFROG



FALL 2021

CentraState Medical Center

901 W. Main Street Freehold, NJ 07728-2549 Map and Directions

View this hospital's Leapfrog Hospital Survey Results

How Safe is Your Hospital?

Search below to find the fall 2021 Leapfrog Hospital Safety Grade of your general hospital.

Search By City/State

City

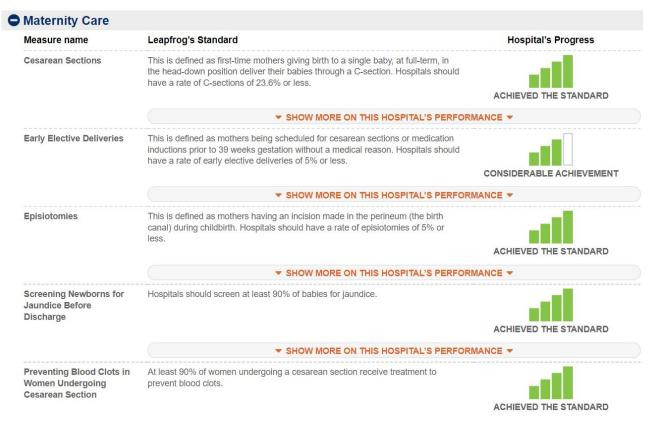
- Choose
Use My Location

Learn how to use the Leapfrog Hospital Safety Grade





The Leapfrog Group - Voluntary Hospital Survey



Healthgrades

America's 100 Best Hospitals Award'" (2021, 2020)

America's 100 Best Hospitals Award'"

Top 2% in the nation for consistently delivering clinical quality year over year America's 100 Best Hospitals Award** (2021, 2020) Hospital Quality Awards America's 250 Best Hospitals Award (2021, 2020) America's Low best Hospitals Awara (Low) delivering clinical quality Outstanding Patient Experience Award (2021, 2020, 2019)

Top in the nation for overall patient experience levels and medication and not communication hospital cleanliness and naise levels. Outstanding Patient Experience Award (2021, 2020, 2019) Top in the nation, hospital cleanliness and noise levels, and medication and post-discharcommunication, hospital cleanliness and noise levels.

Orthopedic

Complication Based Ratings

Procedure/Condition

Hip Fracture Treatment

Hip Replacement

Total Knee Replacement

In Hospital



Worse than Expected



As Expected



Inova Fairfax Hospital

81%

Patients that would definitely recommend 11% higher than the national average

Remember To Check



Timeliness of the data



Type of data and its limitations



Shroud of secrecy



What's missing and why

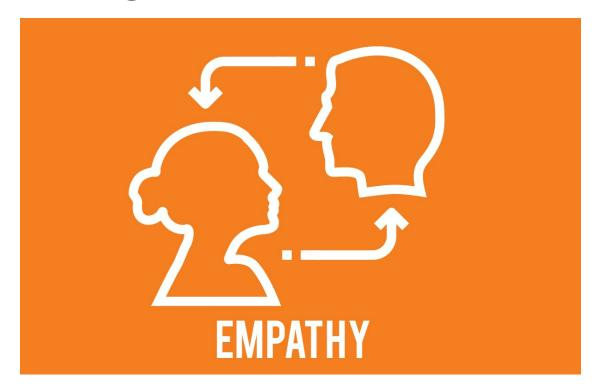
Where To Find Impacted Patients and Family Members

- Yelp
- Reddit
- Facebook
- Twitter
- Instagram
- National groups
- Support groups
- Better Business Bureau
- Patient advocacy groups



And Remember, When Talking To A Patient

- Be kind
- Take your time
- Build trust



Handouts! AKA The Motherlode of Resource Sheets



Check it out on the Whova app!

Contacts



Lauren Weber

laurenw@kff.org, cell 314.703.5829



Lisa McGiffert, Patient Safety Action Network

lmcgpsan@gmail.com 512.415.5405



Patricia Kelmar, U.S. PIRG (Public Interest Research Group)

pkelmar@pirg.org, cell 609.651.7654